



Recorded Exams – Technical Requirements & Discussion Questions (Revised July 2020)

Please note: The following set of technical work and discussion questions was revised and published on 26th January 2022. Candidates performing the following requirements should state in their recording that they are performing the revised set. These may not be combined with the previously published requirements.

Technical Work

Please note that candidates preparing for recorded exams are expected to learn the full syllabus and technical work and discussion requirements are subject to change.

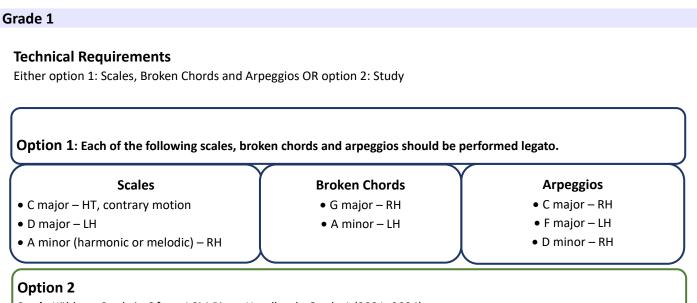
Perform EITHER

- Option 1: Each scale, arpeggio and broken chord listed below for your grade to make up the **Technical Work** component of the exam. Pay close attention to instructions on articulation, dynamics and hands together/ separate performance
 - **RH** = Play with your right hand
 - LH = play with your left hand
 - **HT** = play hands together
- OR Option 2: The set study for the grade (listed below)

Discussion

• All discussion questions should be answered in as much detail as possible to make up the **Discussion** component of the exam. See the relevant grade below for the set questions.

Further guidelines on specific requirements for each grade can be found in the LCM Piano syllabus and handbooks 2021–2024.



Study Köhler – Study in C from LCM Piano Handbook: Grade 1 (2021–2024)

Discussion Questions

All questions should be answered after the performance section:

- Which of the pieces you performed today is your favourite and why?
- How would you describe the mood of this piece?
- Which key does the piece start in
- Which signs that tell you to play loud and soft? Find an example of each in your music.

Grade 2:

Technical Requirements

Either option 1: Scales, Broken Chords and Arpeggios OR option 2: Study

Option 1: Each of the following scales, broken chords and arpeggios should be performed legato.

Scales

• G major – HT, contrary motion

- E major RH
- A minor (harmonic or melodic) LH
- E minor (harmonic or melodic) HT
- Broken Chords • G major – LH • F major – RH • D minor – LH • E minor – RH

Arpeggios

- C major LH
- A minor RH

Option 2

Study Burgmüller – La Candeur from LCM Piano Handbook: Grade 2 (2021–2024)

Discussion Questions

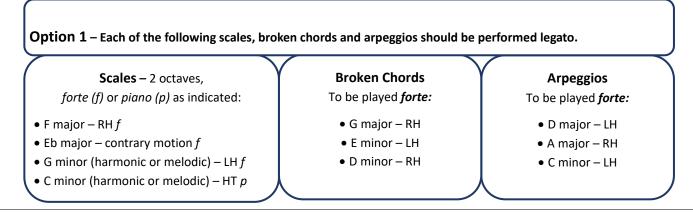
All questions should be answered after the performance section:

- Which of the pieces you performed today is your favourite and why?
- How would you describe the beginning of the piece?
- Which key does the piece start in?
- Which sign tells you to play staccato and legato? Find some examples in your pieces.

Grade 3:

Technical Requirements

Either option 1: Scales, Broken Chords and Arpeggios OR option 2: Study



Option 2

Study Czerny – Study in D from LCM Piano Handbook: Grade 3 (2021–2024)

Discussion Questions

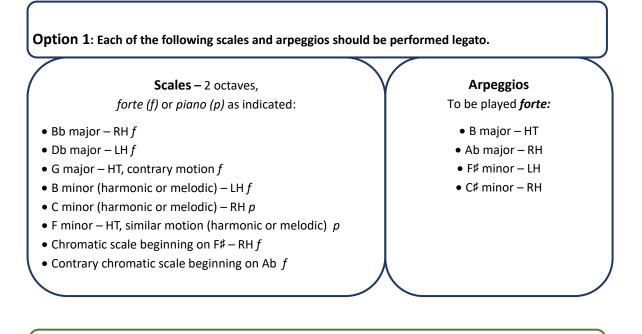
All questions should be answered after the performance section:

- Which of the pieces you performed today is your favourite and why?
- What is the time signature and key of the piece?
- How would you describe the mood of this piece? How is it different to the characters or styles of the other pieces you played today?
- Which sign tells you to play staccato and legato, can you find any examples in your pieces?

Grade 4

Technical Requirements

Either option 1: Scales, Broken Chords and Arpeggios OR option 2: Study



Option 2

Study Heller – Study in D from LCM Piano Handbook: Grade 4 (2021–2024)

Discussion Questions

- Which of the pieces you performed today is your favourite and why?
- What is the time signature of the piece and does it stay the same throughout?
- Which was the trickiest part to of the piece to learn and play, and why? What did you do in your practice to overcome this?
- Describe (by pointing) the different parts of the piano. How is the sound produced?

Technical Requirements

Either option 1: Scales, Broken Chords and Arpeggios OR option 2: Study

Option 1: Each of the following scales and arpeggios should be performed.

Scales – 3 octaves, legato (unless otherwise specified), forte (f) or piano (p) as indicated:

- F \sharp major HT, similar motion f
- G major RH, staccato f
- Ab major LH, staccato f
- E harmonic minor HT, contrary motion (2 octaves) p
- C^{\sharp} harmonic minor LH f
- D melodic minor RH f
- Chromatic scale starting on B RH p
- Contrary chromatic HT a third apart, beginning on C/E (2 octaves) f

Arpeggios (2 octaves) To be played legato and *forte:*

- B major LH
- Ab major RH
- G♯ minor HT
- F minor LH

Option 2

Study Heller – Study in F from LCM Piano Handbook: Grade 5 (2021–2024)

Discussion Questions

- Which of the pieces you performed today is your favourite and why?
- Who composed the piece and which historical period does it comes from? Can you name another piece by this composer?
- Which was the trickiest part to of the piece to learn and play and why? What did you do in your practice to overcome this?
- Outline the form and key structure of the piece.

Technical Requirements

Either option 1: Scales, Broken Chords and Arpeggios OR option 2: Study

Option 1: Each of the following scales and arpeggios should be performed.

Scales – 4 octaves, legato (unless otherwise specified), forte (f) or piano (p) as indicated:

- Eb major RH f
- D major LH, staccato f
- F♯ major HT, similar motion *p*
- Bb melodic minor LH f
- C harmonic minor RH, staccato p
- G harmonic minor HT, contrary motion (2 octaves) f
- Chromatic scale beginning on A LH p
- Contrary chromatic scale beginning on E (2 octaves) f

Arpeggios – 4 octaves (unless otherwise specified). To be played *legato* and *forte:*

- A major HT
- Db major LH
- Eb minor HT
- C♯ minor RH
- Dominant 7th in the key of C (3 octaves) LH
- Diminished 7th beginning on C (3 octaves) HT

Option 2

Study Moskowski – Study in G minor from LCM Piano Handbook: Grade 6 (2021–2024) AND

Hollaender – Frühlingslied from LCM Piano Handbook: Grade 6 (2021–2024)

Discussion Questions

- Which of the pieces you performed today is your favourite and why? Do you find it challenging to play? Is it rewarding to play? Explain why
- Tell me your approach to learning the piece. Which was the trickiest section to learn and how did you overcome the difficulty?
- Who composed the piece and which historical period does it comes from? Can you name another piece by this composer?
- Describe the form and key structure of the piece.
- With reference to one of the pieces performed today, explain how you have used the pedals to enhance your performance.

Technical Requirements

Either option 1: Scales, Broken Chords and Arpeggios OR option 2: Study

Option 1: Each of the following scales and arpeggios should be performed.

Scales – 4 octaves, legato (unless otherwise specified), forte (f) or piano (p) as indicated:

- D major in 3rds RH f
- B major LH, staccato f
- Db major HT, similar motion p
- E melodic minor RH, staccato f
- B harmonic minor LH p
- C \sharp melodic minor HT, similar motion, staccato f
- F harmonic minor HT, contrary motion f
- Chromatic scale a minor 3rd apart beginning on D/F (2 octaves) f
- Contrary chromatic scale beginning on F# (2 octaves) staccato p

Arpeggios – 4 octaves (unless otherwise specified). To be played legato:

- A major in 1^{st} inversion RH f
- F[#] major in root position HT p
- C minor in root position LH f
- A minor in 1st inversion RH *p*
- Dominant 7th in the key of D HT f
- Diminished 7^{th} beginning on Eb LH p

Option 2

Study: Farrenc – Study in D from LCM Piano Handbook: Grade 7 (2021–2024)

AND

Czerny – Study in D minor from LCM Piano Handbook: Grade 7 (2021–2024)

Discussion Questions

- Which of the pieces you performed today is your favourite and why? How do you feel the performance went today?
- Explain your approach to learning the piece. Which was the trickiest section to learn? How did you overcome the difficulty? Describe some of the practice techniques that you used.
- What can you tell me about the composer and historical/stylistic context of the piece? How did it affect your interpretation?
- Describe the form and key structure of the piece.
- What kind of cadence does the piece finish with?

Technical Requirements

Either option 1: Scales, Broken Chords and Arpeggios OR option 2: Study

Option 1: Each of the following scales and arpeggios should be performed.

Scales – 4 octaves, legato (unless otherwise specified), *forte (f)* or *piano (p)* as indicated:

- E major (4 octaves) HT, similar motion f
- Ab major (4 octaves) LH, staccato f
- C major in 3rds (2 octaves) RH p
- B harmonic minor HT, contrary motion f
- D harmonic minor in 3rds (2 octaves) LH p
- G \sharp melodic minor HT, similar motion, staccato f
- Bb melodic minor RH, staccato f
- Chromatic scale in minor 3rds starting on D/F (1 octave) RH f
- Chromatic scale HT a major 6th apart on F/D (4 octaves) p

Arpeggios – 4 octaves (unless otherwise specified). To be played legato:

- G major in root position RHf
- B major in 1^{st} inversion HT p
- Ab major in 2^{nd} inversion LH f
- C minor in root position HTf
- F minor in 1st inversion –RH p
- Eb minor in 2^{nd} inversion LH f
- Dominant 7th in the key of Db HT f
- Dominant 7th in the key of F^{\sharp} LH p
- Diminished 7^{th} beginning on A RH f

Option 2

Study: Farrenc – *Study in C minor* from LCM Piano Handbook: Grade 8 (2021–2024) AND

Scriabin – Study in C sharp minor from LCM Piano Handbook: Grade 8 (2021–2024)

Discussion Questions

- Which of the pieces you performed today is your favourite and why? How do you feel that your performance went today?
- Explain your approach to learning the piece. Which was the trickiest section to learn? How did you overcome the difficulty? Describe some of the practice techniques that you used.
- What can you tell me about the composer and historical/stylistic context of the piece and how did it affect your interpretation?
- Explain any performance issues you came across in interpreting the music of this period.
- Describe the form and key structure of the piece.